

CPK-1001-710H

SURFACE MOUNT 10dB COUPLER

RoHS Compliant and Pb-Free Product Package: S01

Features

- Frequency Range 5 MHz to 1000 MHz
- Nominal Coupling 10 dB
- Low Cost and RoHS Compliant
- Industry Standard SMT package
- Available in Tape-and -Reel
- 75Ω Characteristic Impedance

Product Description

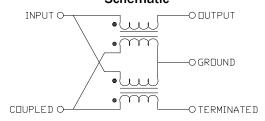
The CPK-1001-710H coupler is designed for applications that require small, low cost, and highly reliable surface mount components. Applications may be found in broadband, wire-less and other communications systems. These units are built Lead-Free and RoHS compliant. S-Parameters are available on request.

Specifications

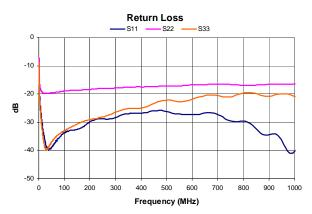
Parameter	Specification			Unit
	Min.	Тур.	Max.	Offic
Frequency Range	5		1000	MHz
Nominal Coupling	10.5	10	9.5	dB
Coupling Flatness	-0.5		+0.5	dB
Mainline Loss		1.2	1.5	dB
Directivity	10	25		dB
Return Loss	14	20		dB

Note: Typical values represent midband performance at T=25 ° C.

Schematic

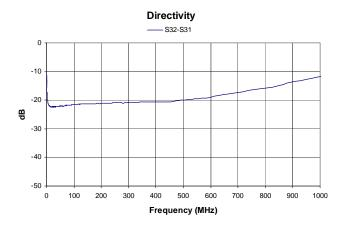


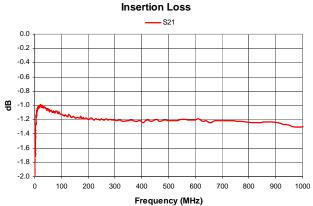




CPK-1001-710H



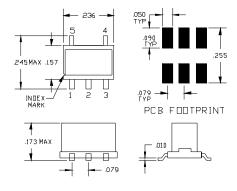




Pin Out

Pin	Name		
1	Terminated		
2	Ground		
3	Output		
4	Input		
5	Coupled		

Package Drawing - S01



Absolute Maximum Ratings

Parameter	Rating	Unit
RF Power	2	W
Operating Temperature	-55 to +100	°C
Storage Temperature	-55 to +100	°C

Exceeding any one or a combination of the Absolute Maximum Rating conditions may cause permanent damage to the device. Extended application of Absolute Maximum Rating conditions to the device may reduce device reliability. Specified typical performance or functional operation of the device under Absolute Maximum Rating conditions is not implied.

RoHS status based on EU Directive 2002/95/EC (at time of this document revision).

The information in this publication is believed to be accurate and reliable. However, no responsibility is assumed by RF Micro Devices, Inc. ("RFMD") for its use, nor for any infringement of patents, or other rights of third parties, resulting from its use. No license is granted by implication or otherwise under any patent or patent rights of RFMD. RFMD reserves the right to change component circuitry, recommended application circuitry and specifications at any time without prior notice.